



Horse Stall Components







A B Martin Roofing Supply carries a full inventory of Horse Stall

components and accessories.

Horse Stall Installation:

Beautiful & Durable horse stalls constructed with Tongue & Groove Southern Yellow Pine 2x6 or 2x8 lumber fronts and partitions. All wood is surfaced on 4 sides for a smooth finish. Use treated lumber for the bottom two rows to resist rot and decay from contact with ground and manure. Yellow Pine is a beautiful wood that provides unequaled strength and accepts finishes well. The tongue and groove design provides a unified construction for strength and durability.

Combine this with our black powder coated grills and accessories for a truly finished appearance.

ProductID	Description
LT2610TG	2X6X10 T&G TREATED YELLOW PINE
LT2612TG	2X6X12 T&G TREATED YELLOW PINE
LT2614TG	2X6X14 T&G TREATED YELLOW PINE
LT2616TG	2X6X16 T&G TREATED YELLOW PINE
LYP2610TG	2X6X10 T&G #2 SOUTHERN YELLOW PINE
LYP2612TG	2X6X12 T&G #2 SOUTHERN YELLOW PINE
LYP2614TG	2X6X14 T&G #2 SOUTHERN YELLOW PINE
LYP2616TG	2X6X16 T&G #2 SOUTHERN YELLOW PINE

|--|

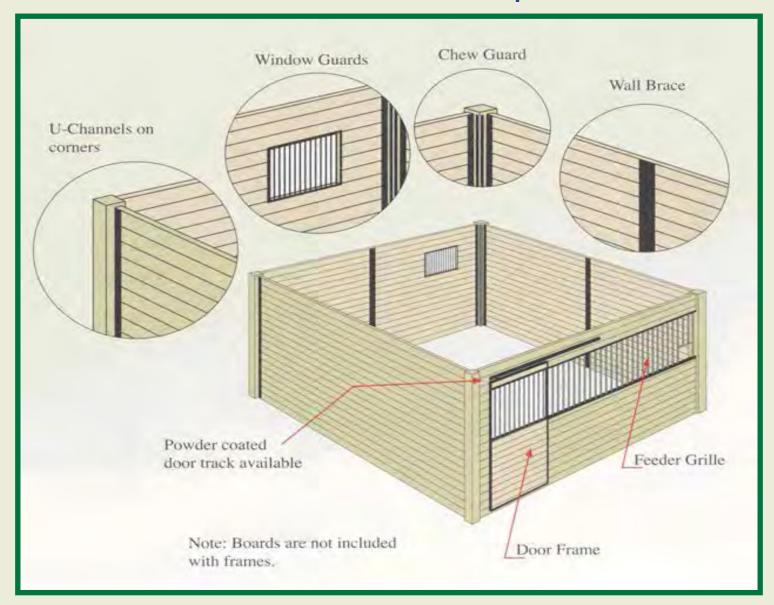


ProductID	Description	
LT2812TG	2X8X12 T&G TREATED YELLOW PINE	
LT2814TG	2X8X14 T&G TREATED YELLOW PINE	
LT2816TG	2X8X16 T&G TREATED YELLOW PINE	
LYP28101TG	2X8X10 #1 T&G SOUTHERN YELLOW PINE	
LYP28121TG	2X8X12 #1 T&G SOUTHERN YELLOW PINE	
LYP28141TG	2X8X14 #1 T&G SOUTHERN YELLOW PINE	
LYP28161TG	2X8X16 #1 T&G SOUTHERN YELLOW PINE	
LYP2810TG	2X8X10 #2 T&G SOUTHERN YELLOW PINE	
LYP2812TG	2X8X12 #2 T&G SOUTHERN YELLOW PINE	
LYP2814TG	2X8X14 #2 T&G SOUTHERN YELLOW PINE	
LYP2816TG	2X8X16 #2 T&G SOUTHERN YELLOW PINE	





Powder Coated Horse Stall Components

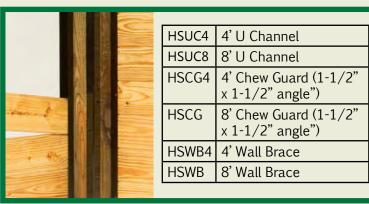


Stall Wall Rails, Wall Caps and Corner Angles

Our full line of powder coated black steel rails, caps and angles let you complete your stall system to suit your needs. Our heavy duty stall wall rails attach easily to any post for receiving the ends of the stall wall planks. Wall caps prevent cribbing on any exposed plank edges. Corner angles make the ideal cribbing guard for wooden posts.











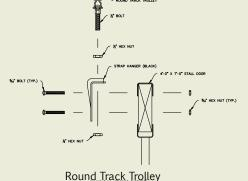
Track and Trolley Systems

Cannonball:HNP has matched up the ideal track and trolley combination for horse stalls. Your stall system will come with our easy-to-install weatherstrip track, powder coated black to match the finish of your stalls. Your stall door will be carried by a pair of Delrin strap trolleys with the straps also coated to match the stalls. This self-cleaning and self-lubricating system is backed by a lifetime warranty on the track and trolleys.




Grill Sections











HSWG32	3'x2' Window Guard
HSWG33	3'x3' Window Guard
HSWG3644	36"x44" Window Guard
HSWG3648	3'x4' Window Guard
HSWG43	4'x3' Window Guard



Window Grills

Our window grills feature fully welded construction with 14 ga. powder coated black galvanized steel. Available in a wide variety of sizes to fit most common window openings. Window grills allow you to safely include windows in your barn and stall designs. The pole spacing of the grills prevent the horse from getting at the window while still allowing access to the window for fresh air and natural lighting.

Door Keepers

Our welded steel keepers serve as the guides and stops for the stall door. The fully hidden design eliminates any exposed points that could injure your horses or yourself. Easy to install, simply position the keepers where desired and attach with th provided fasteners. No moving parts to wear out or break and as everything else they are powder coated black.



DOOR MOUNTED





HSGPO Guide Pin





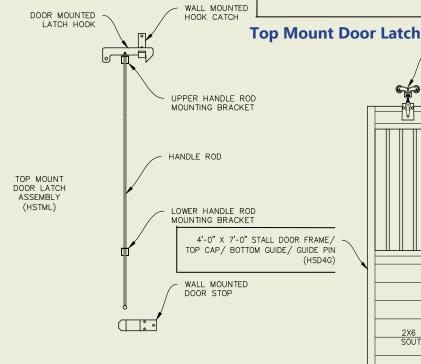
HSS1BL 12 x 1-1/4" #3 Phillip Black Pan Head Screws.



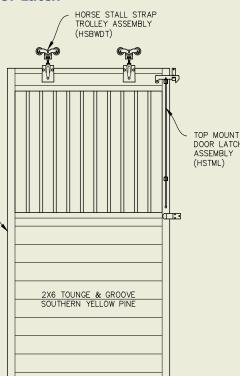
HSWHR Wall Hay Rack



HSCHR Corner Hay Rack



HSTML Top Mount Door Latch for Sliding Horse Stall Door





TSBL Standard Sliding Bolt Latch



HSSBLH Sliding Bolt Latch Horse Design

A.B. Martin offers Wooden, Steel, and Aluminum Hinged Doors. The 4' x 7' split hinge door allows you to open both panels allowing horses to pass through, or just open top panel an allow fresh air and sunlight through and permit the horse to look out, All doors come fully pre-hung for easy installation.





Steel Dutch Door

- Powder coated to the color combination of your choice
- Will not rot
- Heavy-Duty



Aluminum Dutch Door

- Made in color combination of your choice
- Rust & Rot Proof
- Lightweight
- · Equal in strength to steel



Wooden Dutch Door

- Can be painted or stained to match your building.
- Tongue & Groove Lumber
- Easy to Install
- Easy to use
- Zinc hinges and latches standard, black are optional.



Aluminum Sliding Dutch Doors

- Two Style to Choose From
 ~Elite ~Economy
- Less than half the weight of steel
- Will not rust or rot
- Available with 1/4" tempered glass windows
- Made to your choice of colors
- Pre-assembled, ready to install.





150 Slate Road Ephrata, Pa 17522 717-445-6885

35 Ridge Road Newville, Pa 17241 717-776-5951

www.abmartin.net